

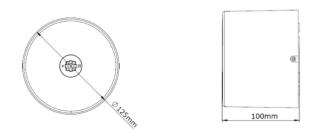
## **REL200** SURFACE LED

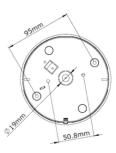
## NON-MAINTAINED SURFACE MOUNT CYLINDRICAL EMERGENCY LUMINAIRE



Ordering Guide:
Ordering Code
REL200NM-UPS-CY

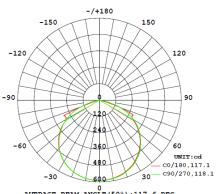
- Quick fit, cylindrical design for fast installation and easy maintenance.
- · Surface or suspended mounting
- · Extremely high output light suitable for high ceiling installations and/or where high light levels are desired during emergency.
- · Suitable for back up lighting





TECHNICAL SPECIFICATIONS	
MODEL NO:	REL200NM-UPS-CY
Mode of Operation:	Non Maintained
Lamp:	20W White LED
Light Output :	1700 lm
Emergency Supply (UPS) :	220-240V AC 50/60Hz, 150-300V DC
Power Consumption:	<18W
Power Factor :	> 0.9
Fitting Construction:	Injection moulded with fire retardant (UL94) high impact PC material
Fitting Dimensions :	R125x100mm
Weight :	Approx 0.5kg
<b>Relevant Standards :</b>	IEC 60598-2-22

## LUMINOUS INTENSITY DISTRIBUTION DIAGRAM



0 AVERAGE BEAM ANGLE(50%):117.6 DEG

